

FREE FLOATS STEAM TRAP

MODEL J7.2X

FREE FLOAT STEAM TRAP WITH THERMOSTATIC AIR VENTING

Features

A reliable and durable cast iron steam trap with tight shut-off for use on medium-size process equipment.

- 1. Self-modulating free float provides continuous, smooth, low velocity condensate discharge as process loads vary.
- Only one moving part, the free float, prevents concentrated wear and provides long maintenancefree service life.
- 3. Thermostatic capsule (X-element) with "fail open" feature vents air automatically until close-to-steam temperature.
- 4. Built-in screen with large surface area ensures extended trouble-free operation.
- Easy, inline access to internal parts simplifies cleaning and reduces maintenance costs.



Specifications

-	
Model	J7.2X
Connection	Flanged
Size (mm)	40, 50, 80
Orifice No.	0.5, 1, 2, 5, 10, 14, 16
Maximum Operating Pressure (MPaG) PMO	0.05, 0.1, 0.2, 0.5, 1.0, 1.4, 1.6
Maximum Differential Pressure (MPa) ΔPMX	0.05, 0.1, 0.2, 0.5, 1.0, 1.4, 1.6
Minimum Operating Pressure (MPaG)	0.01
Maximum Operating Temperature (°C) TMO	220
Subcooling of X-element fill (°C)	up to 6
Type of X-element	C6

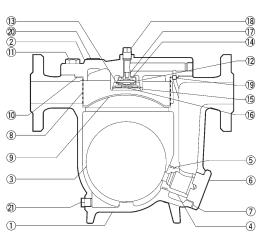
PRESSURE SHELL DESIGN CONDITIONS (**NOT** OPERATING CONDITIONS): Maximum Allowable Pressure (MPaG) PMA: 1.6 1 MPa = 10.197 kg/cm²

Maximum Allowable Temperature (°C) TMA: 220



To avoid abnormal operation, accidents or serious injury, DO NOT use this product outside of the specification range. Local regulations may restrict the use of this product to below the conditions quoted.

No.	Description	Material	JIS	ASTM/AISI*	
1	Body	Cast Iron	FCV400	A842 Gr.400	
2	Cover	Cast Iron	FCV400	A842 Gr.400	
3)F	Float	Stainless Steel	SUS316L	SL AISI316L	
4)R	Orifice	_	_	_	
5 ^{MR}	Orifice O-Ring	Ethylene Propylene Rubber	EPR	D2000CA	
6	Orifice Holder Plug	Cast Iron	FCV400 A842 Gr.400		
7 ^{MR}	Orifice Plug Gasket	Fluorine Resin	PTFE	PTFE	
8 ^R	Screen	Stainless Steel	SUS430	AISI430	
9	Screen Holder	Stainless Steel	SUS304	AISI304	
10 ^{MR}	Cover Gasket	Graphite/Stainless Steel	-/SUS316L	-/AISI316L	
11)	Cover Bolt	Carbon Steel	S45C	AISI1045	
12)R	X-element	Stainless Steel	_	_	
13)R	Snap Ring	Stainless Steel	SUS304	AISI304	
14)R	X-element Guide	Stainless Steel	SUS304	AISI304	
15)R	X-element Cover	Stainless Steel	SUS304	AISI304	
16 ^R	Snap Ring	Stainless Steel	SUS304	AISI304	
17)R	Air Vent Valve Seat	Stainless Steel	SUS420F	AISI420F	
18	Plug	Carbon Steel	SS400	A6	
19	Connector	Stainless Steel	SUS416	AISI416	
20	Nameplate	Stainless Steel	SUS304	AISI304	
(21)	Drain Plug	Carbon Steel	SS400	A6	



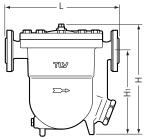
^{*} Equivalent

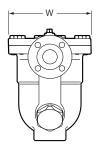


Consulting · Engineering · Services

Dimensions



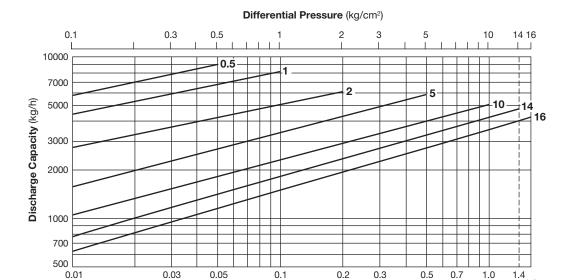




J7.2X	Fla	nged						(mm)
Size	L			Н	H₁	φW		
	ASME Class						Weight*	
	125FF	(150RF)	250RF	(300RF)				(kg)
40	359	370	372	374	330	245		33
50	362		375	376	340	250	243	36
80	379	388	398	398	375	265		41

() No ASME standard exists for cast iron; machined to fit steel flanges Class 125 FF can connect to 150 RF, 250 RF can connect to 300 RF Other standards available, but length and weight may vary

Discharge Capacity



- 1. Line numbers within the graph refer to orifice numbers.
- 2. Differential pressure is the difference between the inlet and outlet pressure of the trap.
- 3. Capacities are based on continuous discharge of condensate 6 °C below saturated steam temperature.
- 4. Recommended safety factor: at least 1.5.



DO NOT use this product under conditions that exceed maximum differential pressure, as condensate backup will occur!

Manufacturer Kakogawa, Japan

ISO 14001

ISO 9001

^{*} Weight is for Class 250 RF/300 RF