

#### INSTRUCTION MANUAL Keep this manual in a safe place for future reference

## PowerDyne. TLV. Steam Trap Module P46Y

Thank you for purchasing the TLV Steam Trap Module P46Y used to retrofit the series 711/721 made by Yarway Corp.

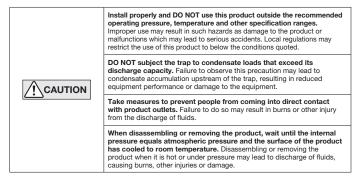
This product has been thoroughly inspected before being shipped from the factory. When the product is delivered, before doing anything else, check the specifications and external appearance to make sure nothing is out of the ordinary. Before beginning installation or maintenance, please read this manual to ensure correct usage of the product.



This instruction manual is needed not only for installation, but for subsequent troubleshooting. Please keep it in a safe place for future reference. The contents of this manual are subject to change without notice.

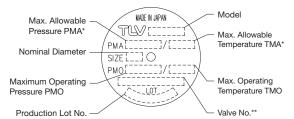
### 1. Safety Considerations

Installation, inspection, maintenance, repairs, disassembly, adjustment and valve opening/closing should be carried out only by trained maintenance personnel.



### 2. Specifications

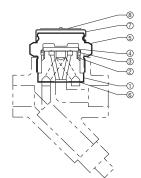
Refer to the product nameplate for detailed specifications.



\* Maximum allowable pressure (PMA) and maximum allowable temperature (TMA) are PRESSURE SHELL DESIGN CONDITIONS (**NOT** OPERATING CONDITIONS)

\*\* Valve No. is displayed for products with options. This item is omitted from the nameplate when there are no options

### 3. Configuration



No.	Name
1	Module Valve Seat
2	Air Vent Ring
3	Disc Holder Ring
4	Disc
5	Cover
6	Module Gasket
7	Сар
8	Nameplate

## 4. Proper Installation

- Before installation, be sure to remove all protective seals.
  Remove the module valve seat unit of the steam trap 711/721.
- 3. After removal and disposal of the module clean out dirt and scale from the trap body. Check that the seat threads have not been eroded due to steam leakage. If they are damaged the trap cannot be used. A TLV steam trap P46SRN should replace it.
- 4. To retrofit the existing steam trap install the P46Y parts as shown.
- Mount air vent ring, disc holder ring and disc on module valve seat (the module gasket is already attached).
- 6. Insert the module into the body.
- Coat cover threads with anti-seize, put it on top and tighten to the proper torque.
- 8. If there is a problem, see the "Troubleshooting" section.

#### 5. Inspection and Maintenance

Operational Check: A visual inspection can be carried out to determine whether the steam trap is operating properly or has failed. Periodically (at least biannually) the operation should also be checked using diagnostic equipment such as TLV TrapMan or TLV Pocket TrapMan.

(When conducting a visual inspection, flash steam is sometimes mistaken for steam leakage. For this reason, the use of diagnostic equipment is highly recommended.)

Procedure (P46Y only; follow Yarway's manual for the body)					
Cover	Check inside for damage, dirt, grease, oil film, rust, scale				
Gaskets	Check for warping or damage				
Valve Seat Surface:	Check for scratches or wear				
Disc	Check for damage or wear				
Disc Holder Ring	Check for damage or wear				
Air Vent Ring	Check for damage or wear				

#### 6. Disassembly / Reassembly (P46Y only; follow Yarway's manual for the body)

Use the following procedures to remove components. Use the same procedures in reverse to reassemble.

Part	During Disassembly	During Reassembly
Cover	Remove with a 1 5/8 " (41 mm)	Coat threads with anti-seize and
	socket wrench	tighten to 87 lbf·ft (119 N·m)
Disc	Remove, being careful not to	Make sure the seat surface (the
	scratch the lapped surface	lapped side) is facing down, toward
		valve seat
Disc Holder	Remove without bending, as it	Make sure that it does not stick up
Ring	will not return to its proper	higher than the valve seat surface
	shape	
Air Vent Ring	Remove without bending	Reinsert without bending
Module Valve	Remove, being careful not to	Insert into the body levelly, do not tilt
Seat	scratch the lapped surface	
Module	Do not remove	If gasket is damaged, replace module
Gasket		valve seat

## 7. Troubleshooting


No condensate	Screen is clogged with rust or scale (Model 721)	Clean
discharged (blocked) or	Air vent ring (bimetal) is broken or worn, causing air-binding	Replace air vent ring
discharge is poor	Disc holder ring is broken or worn, causing air binding	Replace disc holder ring
	Disc is sticking to valve seat (due to oil etc.)	Clean
Steam	Valve closure is obstructed by scale, etc.	Clean or replace screen
leakage or	Disc or module valve seat is worn	Replace worn parts
blowing	Air vent ring (bimetal) or disc holder ring is	Replace broken parts
from valve	broken, obstructing valve closure	
seat	Disc is sticking to top of cover (due to oil, etc.)	Clean
Valve chattering	Foreign matter or oil film on disc or module valve seat	Clean
(leakage)	Scratches or wear on disc or module valve seat	Replace disc or module valve seat
Leakage	Bypass valve is damaged or open	Replace or close valve
from a	Module valve seat gasket is damaged	Replace module gasket
location	Cover is loose or sealing surface between	Tighten or replace cover,
other than valve seat	cover and module valve seat is damaged	or replace module valve seat
	Inlet and discharge channels may be connected, due to erosion	Replace trap (study trap capacity)

Manufacturer:

881 Nagasuna, Noguchi, Kakogawa, Hyogo 675-8511, Japan Tel: [81]-(0)79-427-1800 Fax: [81]-(0)79-422-2277



Copyright© 2023 by TLV CO., LTD. All rights reserved PAC-65377-a



# TLV EXPRESS LIMITED WARRANTY

Subject to the limitations set forth below, TLV Corporation, a North Carolina corporation ("**TLV**") warrants that products which are sold by it, TLV CO., LTD., a Japanese corporation ("**TLVJ**") or TLV International, Inc., a Japanese corporation ("**TII**"), (hereinafter the "**Products**") are designed and manufactured by TLVJ, conform to the specifications published by TLV for the corresponding part numbers (the "**Specifications**") and are free from defective workmanship and materials. With regard to products or components manufactured by unrelated third parties (the "**Components**"), TLV provides no warranty other than the warranty from the third party manufacture(s), if any.

## **Exceptions to Warranty**

- This warranty does not cover defects or failures caused by:
- 1. improper shipping, installation, use, handling, etc., by other than TLV or service representatives authorized by TLV; or
- 2. dirt, scale or rust, etc.; or
- 3. improper disassembly and reassembly, or inadequate inspection and maintenance by other than TLV or service representatives authorized by TLV; or
- 4. disasters or forces of nature or Acts of God; or
- 5. abuse, abnormal use, accidents or any other cause beyond the control of TLV; or
- 6. improper storage, maintenance or repair; or
- operation of the Products not in accordance with instructions issued with the Products or with accepted industry practices; or
- 8. use for a purpose or in a manner for which the Products were not intended; or
- 9. use of the Products in a manner inconsistent with the Specifications; or
- 10. use of the Products with Hazardous Fluids (fluids other than steam, air, water, nitrogen, carbon dioxide and inert gases (helium, neon, argon, krypton, xenon and radon)); or
- 11. failure to follow the instructions contained in the TLV Instruction Manual for the Product.

## **Duration of Warranty**

This warranty is effective for a period of the earlier of: (i) three (3) years after delivery of Products to the first end user in the case of sealed SST-Series Products for use in steam pressure service up to 650 psig; (ii) two (2) years after delivery of Products to the first end user in the case of PowerTrap® units; or (iii) one (1) year after delivery of Products to the first end user in the case of all other Products. Notwithstanding the foregoing, asserting a claim under this warranty must be brought by the earlier of one of the foregoing periods, as applicable, or within five (5) years after the date of delivery to the initial buyer if not sold initially to the first end user.

ANY IMPLIED WARRANTIES NOT NEGATED HEREBY WHICH MAY ARISE BY OPERATION OF LAW, INCLUDING THE IMPLIED WARRANTIES OF MERCHANTABILITY AND FITNESS FOR A PARTICULAR PURPOSE AND ANY EXPRESS WARRANTIES NOT NEGATED HEREBY, ARE GIVEN SOLELY TO THE INITIAL BUYER AND ARE LIMITED IN DURATION TO ONE (1) YEAR FROM THE DATE OF SHIPMENT BY TLV.

## **Exclusive Remedy**

THE EXCLUSIVE REMEDY UNDER THIS WARRANTY, UNDER ANY EXPRESS WARRANTY OR UNDER ANY IMPLIED WARRANTIES NOT NEGATED HEREBY (INCLUDING THE IMPLIED WARRANTIES OF MERCHANTABILITY AND FITNESS FOR A PARTICULAR PURPOSE), IS **REPLACEMENT;** PROVIDED: (a) THE CLAIMED DEFECT IS REPORTED TO TLV IN WRITING WITHIN THE APPLICABLE WARRANTY PERIOD, INCLUDING A DETAILED WRITTEN DESCRIPTION OF THE CLAIMED DEFECT AND HOW AND WHEN THE CLAIMED DEFECTIVE PRODUCT WAS USED; AND (b) THE CLAIMED DEFECTIVE PRODUCT AND A COPY OF THE PURCHASE INVOICE IS RETURNED TO TLV, FREIGHT AND TRANSPORTATION COSTS PREPAID, UNDER A RETURN MATERIAL AUTHORIZATION AND TRACKING NUMBER ISSUED BY TLV. ALL LABOR COSTS, SHIPPING COSTS, AND TRANSPORTATION COSTS ASSOCIATED WITH THE RETURN OR REPLACEMENT OF THE CLAIMED DEFECTIVE PRODUCT ARE SOLELY THE RESPONSIBILITY OF BUYER OR THE FIRST END USER. TLV RESERVES THE RIGHT TO INSPECT ON THE FIRST END USER'S SITE ANY PRODUCTS CLAIMED TO BE DEFECTIVE BEFORE ISSUING A RETURN MATERIAL AUTHORIZATION. SHOULD SUCH INSPECTION REVEAL, IN TLV'S REASONABLE DISCRETION, THAT THE CLAIMED DEFECT IS NOT COVERED BY THIS WARRANTY, THE PARTY ASSERTING THIS WARRANTY SHALL PAY TLV FOR THE TIME AND EXPENSES RELATED TO SUCH ON-SITE INSPECTION.

### **Exclusion of Consequential and Incidental Damages**

IT IS SPECIFICALLY ACKNOWLEDGED THAT THIS WARRANTY, ANY OTHER EXPRESS WARRANTY NOT NEGATED HEREBY, AND ANY IMPLIED WARRANTY NOT NEGATED HEREBY, INCLUDING THE IMPLIED WARRANTIES OF MERCHANTABILITY AND FITNESS FOR A PARTICULAR PURPOSE, DO NOT COVER, AND NEITHER TLV, TII NOR TLVJ WILL IN ANY EVENT BE LIABLE FOR, INCIDENTAL OR CONSEQUENTIAL DAMAGES, INCLUDING, BUT NOT LIMITED TO LOST PROFITS. THE COST OF DISASSEMBLY AND SHIPMENT OF THE DEFECTIVE PRODUCT, INJURY TO OTHER PROPERTY, DAMAGE TO BUYER'S OR THE FIRST END USER'S PRODUCT, DAMAGE TO BUYER'S OR THE FIRST END USER'S PROCESSES, LOSS OF USE, OR OTHER COMMERCIAL LOSSES. WHERE, DUE TO OPERATION OF LAW, CONSEQUENTIAL AND INCIDENTAL DAMAGES UNDER THIS WARRANTY, UNDER ANY OTHER EXPRESS WARRANTY NOT NEGATED HEREBY OR UNDER ANY IMPLIED WARRANTY NOT NEGATED HEREBY (INCLUDING THE IMPLIED WARRANTIES OF MERCHANTABILITY AND FITNESS FOR A PARTICULAR PURPOSE) CANNOT BE EXCLUDED, SUCH DAMAGES ARE EXPRESSLY LIMITED IN AMOUNT TO THE PURCHASE PRICE OF THE DEFECTIVE PRODUCT. THIS EXCLUSION OF CONSEQUENTIAL AND INCIDENTAL DAMAGES, AND THE PROVISION OF THIS WARRANTY LIMITING REMEDIES HEREUNDER TO REPLACEMENT, ARE INDEPENDENT PROVISIONS, AND ANY DETERMINATION THAT THE LIMITATION OF REMEDIES FAILS OF ITS ESSENTIAL PURPOSE OR ANY OTHER DETERMINATION THAT EITHER OF THE ABOVE REMEDIES IS UNENFORCEABLE, SHALL NOT BE CONSTRUED TO MAKE THE OTHER PROVISIONS UNENFORCEABLE.

## **Exclusion of Other Warranties**

THIS WARRANTY IS IN LIEU OF ALL OTHER WARRANTIES, EXPRESS OR IMPLIED, AND ALL OTHER WARRANTIES, INCLUDING BUT NOT LIMITED TO THE IMPLIED WARRANTIES OF MERCHANTABILITY AND FITNESS FOR A PARTICULAR PURPOSE, ARE EXPRESSLY DISCLAIMED.

### Severability

Any provision of this warranty which is invalid, prohibited or unenforceable in any jurisdiction shall, as to such jurisdiction, be ineffective to the extent of such invalidity, prohibition or unenforceability without invalidating the remaining provisions hereof, and any such invalidity, prohibition or unenforceability in any such jurisdiction shall not invalidate or render unenforceable such provision in any other jurisdiction.

# TLV. CORPORATION

13901 South Lakes Drive, Charlotte, NC 28273-6790, **U.S.A.** Tel: [1]-704-597-9070 Fax: [1]-704-583-1610