

# PowerDyne STEAM TRAP MODEL HR150A

#### HIGH-PRESSURE THERMODYNAMIC DISC TRAP

#### **Benefits**

Air-jacketed disc trap for drainage of highpressure and temperature steam mains and turbines.

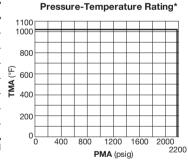
- 1. Inline replaceable valve module to facilitate maintenance and lower repair costs.
- 2. Eight body bolts fasten the cover and hold the module valve seat in the trap body to promote good sealing.
- 3. Lapped disc provides steam-tight seal.
- 4. Air-jacketing reduces no-load cycling and reduces wear.
- 5. Built-in screen with large surface area for extended trouble-free operation.
- 6. Hardened working surfaces for long life.



## **Specifications**

Model		HR150A
Connection		Socket Weld
Size (in)		1/2,3/4,1
Maximum Operating Pressure (psig)	PMO	2175
Minimum Operating Pressure (psig)		230
Maximum Operating Temperature (°F)	TMO	1022
Maximum Allowable Pressure (psig)	PMA	2175 @ 1022 °F
Maximum Allowable Temperature (°F)	TMA	1022 @ 2175 psig
Maximum Back Pressure		50% of Inlet Pressure
* This Rating Graph is based on Allowable Stress	Connections and sizes in bold are standard	







of ASTM-Materials at each temperature.

To avoid abnormal operation, accidents or serious injury, DO NOT use this product outside of the specification range. Local regulations may restrict the use of this product to below the conditions quoted.

No.	Description	Material	ASTM/AISI*	JIS
(1)	Dadu	Alloy Steel	A182 F22 Cl.3	_
(I)	Body	Alloy Steel	A182 F91**	_
② <sup>R</sup>	Cover	Stainless Steel	AISI420	SUS420J2
3 <sup>R</sup>	Module Valve Seat	Hardened Stainless Steel	AISI440C	SUS440C
(4) <sup>R</sup>	Disc	Hardened Stainless Steel	AISI440C	SUS440C
(5)	Eye Nut	Carbon Steel	A307 Gr.B	SS400
6	Spacer	Carbon Steel	A6	SS400
7 <sup>MR</sup>	Module Gasket	Graphite/Stainless Steel	-/AISI309S+Cb	-/SUS309S+Cb
8 <sup>MR</sup>	Module Gasket	Graphite/Stainless Steel	-/AISI309S+Cb	-/SUS309S+Cb
(9) <sup>R</sup>	Screen inside/outside	Stainless Steel	AISI430/304	SUS430/304
10	Body Bolt	Alloy Steel	A193 Gr.B16	SNB16
11)	Cover Nut	Alloy Steel	A193 Gr.B7	SNB7
12	Сар	Carbon Steel	A109	SPCC
13 <sup>R</sup>	Guide Pin	Stainless Steel	AISI304	SUS304
14)	Nameplate***	Stainless Steel	AISI304	SUS304
15	Hexagon Nut	Carbon Steel	A307 Gr.B	SS400

<sup>(15)</sup> (12) (11) 4 (2) (7)(9) (8) (1)

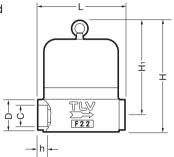
Copyright © TLV Replacement kits available: (M) maintenance parts, (R) repair parts

<sup>\*</sup> Equivalent \*\* Option \*\*\* Not shown



#### **Dimensions**

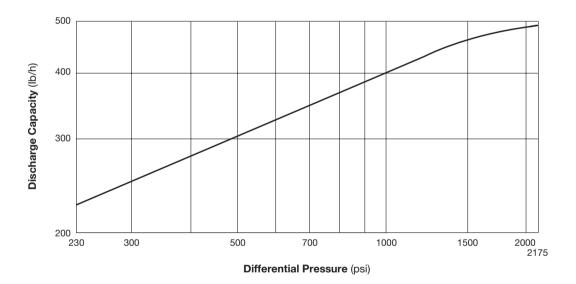
● HR150A Socket Weld



HR15	50A	Socket Weld*					(in)
Size	L	Н	H <sub>1</sub>	ΦD	φC	h	Weight (lb)
1/2	5½	71/2	65/16	21/8	0.855	9/16	27
3/4					1.065		26
1					1.330		

<sup>\*</sup> ASME B16.11-2005, other standards available

### **Discharge Capacity**



- 1. Differential pressure is the difference between the inlet and outlet pressure of the trap.
- 2. Recommended safety factor: at least 2.



DO NOT DISASSEMBLE OR REMOVE THIS PRODUCT WHILE IT IS UNDER PRESSURE.

Allow internal pressure of this product to equal atmospheric pressure and its surface to cool to room temperature before disassembling or removing. Failure to do so could cause burns or other injury. READ INSTRUCTION MANUAL CAREFULLY.

## **TLV:** CORPORATION

13901 South Lakes Drive, Charlotte, NC 28273-6790 Tel: 704-597-9070 Fax: 704-583-1610 E-mail: tlv@tlvengineering.com https://www.tlv.com For Technical Service 1-800 "TLV TRAP"





