

FLOAT DYNAMIC STEAM TRAP

MODEL J10

CAST IRON FLOAT-PISTON TRAP FOR HIGH-CAPACITY PROCESS APPLICATION

Benefits

Inline maintainable, float dynamic steam trap capable of discharging condensate at high flow rates. Suitable for large process heat exchangers.

- 1. Self-modulating free float pilot mechanism ensures discharge at near-to-steam temperatures.
- Proven piston valve allows "pulsing" discharge of condensate at high flow rates and intermittent discharge at low flow rates.
- 3. Steam chamber design prevents damage to the valve and valve seat on closure.
- 4. All internal parts are accessible without having to remove the trap from the line.
- Rugged float construction with up to 1500 psig hydraulic shock rating ensures excellent resistance to water hammer.
- 6. Manual lock release valve helps eliminate steam locking and air binding.



Specifications

Model		J10-30	J10-60	
Connection		Flanged		
Size (in)		4	1	
Maximum Operating Pressure (psig)	PMO	23	30	
Maximum Differential Pressure (psi)	Δ PMX	23	30	
Minimum Differential Pressure (psi)		7	7	
Maximum Operating Temperature (°F)	TMO	42	28	
Maximum Allowable Pressure (psig)	PMA	25	50	
Maximum Allowable Temperature (°F)	TMA	42	28	

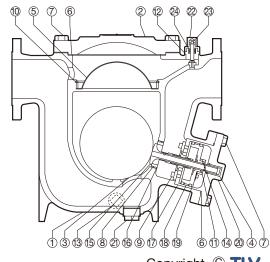
No.	Description	Material	ASTM/AISI*	JIS
1	Body	Cast Iron	A126 Cl. B	FC250
2	Cover	Cast Iron	A126 Cl. B	FC250
3	Float	Stainless Steel	AISI316L	SUS316L
4	Sleeve	Stainless Steel	AISI420F	SUS420F
(5)	Float Cover	Stainless Steel	AISI304	SUS304
6	Cover Gasket	Graphite/Stainl. Stl.	- /AISI316L	- /SUS316L
7	Cover Bolt	Carbon Steel	A6	SS400
8	O-Ring	Synthetic Rubber	D2000CA	EPR
9	Main Valve Seat Bolt	Alloy Steel	AISI4135	SCM435
10	Snap Ring	Stainless Steel	AISI304	SUS304
11)	Stopper Ring	Stainless Steel	AISI420F	SUS420F
12	Relief Valve Gasket	Soft Iron	AISI1010	SUYP
13	Drain Plug	Carbon Steel	A6	SS400
14)	Turn Stopper	Stainless Steel	AISI304	SUS304
(15)	Main Valve	_	_	_
16	Main Valve Seat	ı	-	_
17	Cylinder	Stainless Steel	AISI304	SUS304
18	Piston Ring Set	Fluorine Resin/Stainl. Stl.	PTFE/AISI304	PTFE/SUS304
19	Piston	Stainless Steel	AISI304	SUS304
20	Valve Cover	Cast Iron	A126 Cl. B	FC250
21)	Plug	Malleable Cast Iron	A47 Gr.32510	FCMB
22	Lock Release Valve Cap	Stainless Steel	AISI303	SUS303
23	Lock Release Valve	Stainless Steel	AISI420F	SUS420F
24	V-Ring Packing	Fluorine Resin	PTFE	PTFE

* Equivalent

J10 is a non-standard product, consult TLV for delivery time required.

CAUTION

To avoid abnormal operation, accidents or serious injury, DO NOT use this product outside of the specification range. Local regulations may restrict the use of this product to below the conditions quoted.



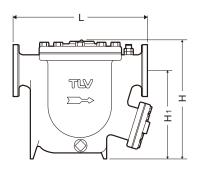
Copyright © TLV



Consulting & Engineering Service

Dimensions

J10 Flanged



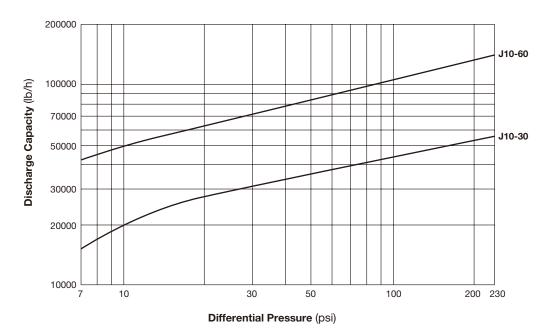
.I10 Flanged^{*}

o to hanged (in								
Size	L		Н	Hı	φW	Weight*		
	Connects to ASME Class							
	125FF	250RF						
4	23 7/16	241/16	201/16	15%	13	267		

Other standards available, but length and weight may vary * Weight is for Class 250 RF

Installation of a strainer at the trap inlet is recommended

Discharge Capacity



- 1. Differential pressure is the difference between the inlet and outlet pressure of the trap.
- 2. Capacities are based on continuous discharge of condensate 11°F below saturated steam temperature.
- 3. Select the closest model with a capacity greater than the actual condensate load multiplied by a safety factor of 1.2.



CAUTION DO NOT use this product under conditions that exceed maximum differential pressure, as condensate backup will occur!

DO NOT DISASSEMBLE OR REMOVE THIS PRODUCT WHILE IT IS UNDER PRESSURE. CAUTION

Allow internal pressure of this product to equal atmospheric pressure and its surface to cool to room temperature before disassembling or removing. Failure to do so could cause burns or other injury. READ INSTRUCTION MANUAL CAREFULLY.

TLV: CORPORATION

13901 South Lakes Drive, Charlotte, NC 28273-6790 Tel: 704-597-9070 Fax: 704-583-1610 For Technical Service 1-800 "TLV TRAP"



Manufacturer

Kakogawa, Japan is approved by LRQA Ltd. to ISO 9001/14001



ISO 9001