

# FREE FLOAT® STEAM TRAP

MODEL J7.2X

#### FREE FLOAT STEAM TRAP WITH THERMOSTATIC AIR VENTING

#### **Benefits**

Extremely durable, inline repairable free float trap with tight shut-off for drainage of medium size heating and process loads.

- 1. Self-modulating free float provides soft, continuous, smooth, low velocity discharge, as process loads vary, for maximum performance.
- Unique rotational seating design eliminates concentrated wear to provide long maintenance-free service life.
- 3. Durable thermostatic unit automatically vents air for exceptional start-up and performance.
- 4. Easy, inline access to internal parts simplifies cleaning and lowers maintenance costs.
- Rugged float construction with up to 1500 psig hydraulic shock rating ensures excellent resistance to water hammer.
- Built-in screen with large surface area ensures extended trouble-free service.



## **Specifications**

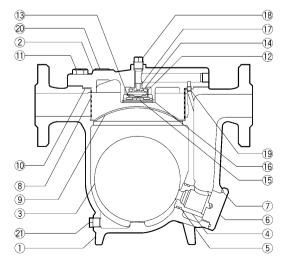
Model		J7.2X	
Connection		Flanged	
Size (in)		1½	
Orifice No.		0.5, 1, 2, 5, 10, 14, 18	
Maximum Operating Pressure (psig)	PMO	7, 15, 30, 75, 150, 200, 250	
Maximum Differential Pressure (psi)	ΔΡΜΧ	7, 15, 30, 75, 150, 200, 250	
Minimum Operating Pressure (psig)		Vacuum	
Maximum Operating Temperature (°F)	TMO	428	
Maximum Allowable Pressure (psig)	PMA	250	
Maximum Allowable Temperature (°F)	TMA	428	

Connections and sizes in bold are standard

**CAUTION** 

To avoid abnormal operation, accidents or serious injury, DO NOT use this product outside of the specification range. Local regulations may restrict the use of this product to below the conditions quoted.

No.	Description	Material	ASTM/AISI*	JIS
1	Body	Cast Iron	A842 Gr.400	FCV400
2	Cover	Cast Iron	A842 Gr.400	FCV400
3)F	Float	Stainless Steel	AISI316L	SUS316L
(4)R	Orifice	_	_	_
5 <sub>MR</sub>	Orifice O-Ring	Synthetic Rubber	D2000CA	EPR
6	Orifice Holder Plug	Cast Iron	A842 Gr.400	FCV400
7)MR	Holder Plug Gasket	Fluorine Resin	PTFE	PTFE
8)R	Screen	Stainless Steel	AISI430	SUS430
9	Screen Holder	Stainless Steel	AISI304	SUS304
10MR	Cover Gasket	Graphite/Stainless Steel	-/AISI316L	-/SUS316L
11)	Cover Bolt	Carbon Steel	AISI1045	S45C
(12)R	X-element	Stainless Steel	_	_
(13)R	Snap Ring	Stainless Steel	AISI304	SUS304
(14)R	X-element Guide	Stainless Steel	AISI304	SUS304
(15)R	X-element Cover	Stainless Steel	AISI304	SUS304
16 <sup>R</sup>	Snap Ring	Stainless Steel	AISI304	SUS304
17)R	Air Vent Valve Seat	Stainless Steel	AISI420F	SUS420F
18	Plug	Carbon Steel	A6	SS400
19	Connector	Stainless Steel	AISI416	SUS416
20	Nameplate	Stainless Steel	AISI304	SUS304
21)	Drain Plug	Carbon Steel	A6	SS400

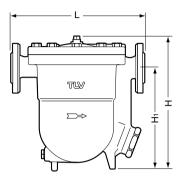


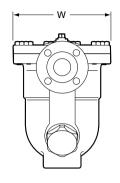


## **Consulting & Engineering Service**

### **Dimensions**

#### • J7.2X Flanged





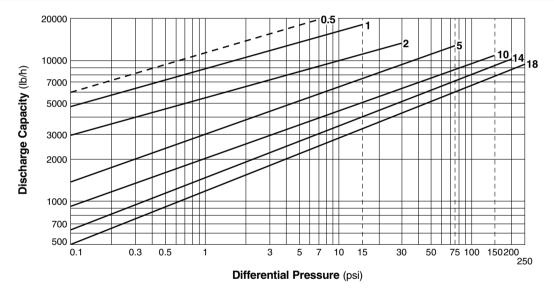
J7.2X Flanged (in)									
Size	L Connects to ASME Class		Н	H <sub>1</sub>	φW	Weight*			
		125FF	250RF				(10)		
	1 1/2	141/8	14%	13	9%	9%16	73		

Other standards available, but length and weight may vary

\* Weight is for Class 250 RF

Flange classes in bold are standard

# **Discharge Capacity**



- Standard ----- Available on special request.
- 1. Line numbers within the graph refer to orifice numbers.
- 2. Differential pressure is the difference between the inlet and outlet pressure of the trap.
- 3. Capacities are based on continuous discharge of condensate 11°F below saturated steam temperature.
- 4. Recommended safety factor: at least 1.5.

**CAUTION** 

DO NOT use this product under conditions that exceed maximum differential pressure, as condensate backup will occur!



DO NOT DISASSEMBLE OR REMOVE THIS PRODUCT WHILE IT IS UNDER PRESSURE.

Allow internal pressure of this product to equal atmospheric pressure and its surface to cool to room temperature before disassembling or removing. Failure to do so could cause burns or other injury. READ INSTRUCTION MANUAL CAREFULLY.

## TLV: CORPORATION

13901 South Lakes Drive, Charlotte, NC 28273-6790 Tel: 704-597-9070 Fax: 704-583-1610 E-mail: tlv@tlvengineering.com https://www.tlv.comFor Technical Service 1-800 "TLV TRAP"



Manufacturer
TLV. CO., LTD.
Kakogawa, Japan
is approved by LRQA Ltd. to ISO 9001/14001

