

PowerDyne® STEAM TRAP MODEL P21S ver.C

COMPACT THERMODYNAMIC DISC TRAP FOR TRACING SERVICE

Benefits

Stainless steel trap includes Y-strainer for reliable performance in tracing and instrumentation.

- 1. Single enlarged outlet port to extend reliability in copper tube tracing applications.
- 2. Built-in Y-strainer for consistent performance.
- 3. Installing an optional blowdown valve enables easy removal of scale and obtaining a "Zero Energy" condition for maintenance.
- 4. Hardened stainless steel working surfaces for long service life.
- 5. Air-jacketing reduces no-load cycling and extends service life.
- 6. Lapped disc provides steam-tight seal for long service life.



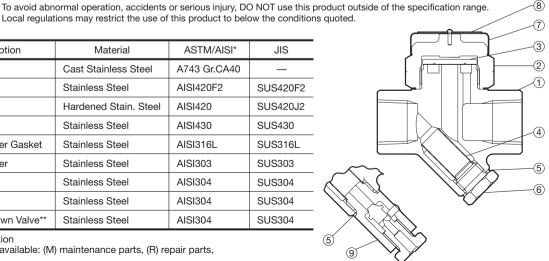
Specifications

Model		P21S ver.C			
Connection		Screwed			
Size (in)		1/4, 3/8, 1/2			
Maximum Operating Pressure (psig)	PMO	300			
Minimum Operating Pressure (psig)		Horizontally installed: 3.5 Vertically installed: 6			
Maximum Operating Temperature (°F)	TMO 800				
Maximum Allowable Pressure (psig)	PMA	650			
Maximum Allowable Temperature (°F)	TMA	800			
Maximum Back Pressure		80% of Inlet Pressure			

Connections and sizes in bold are standard

CAUTION Local regulations may restrict the use of this product to below the conditions quoted. No. Description Material ASTM/AISI* JIS 1 Cast Stainless Steel A743 Gr.CA40 Body (2)^R Cover Stainless Steel AISI420F2 SUS420F2 (3)R Disc Hardened Stain. Steel AISI420 SUS420J2 (4)^R AISI430 SUS430 Stainless Steel Screen (5) MF Screen Holder Gasket Stainless Steel AISI316L SUS316L (6) AISI303 SUS303 Screen Holder Stainless Steel (7)^R Stainless Steel AISI304 SUS304 Cap (8)^R Nameplate Stainless Steel AISI304 SUS304 (9) BD1 Blowdown Valve** AISI304 SUS304 Stainless Steel

Equivalent ** Option Replacement kits available: (M) maintenance parts, (R) repair parts,

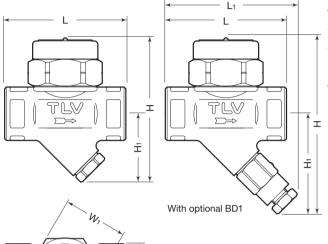


Copyright © TLV



Dimensions

• P21S ver.C Screwed

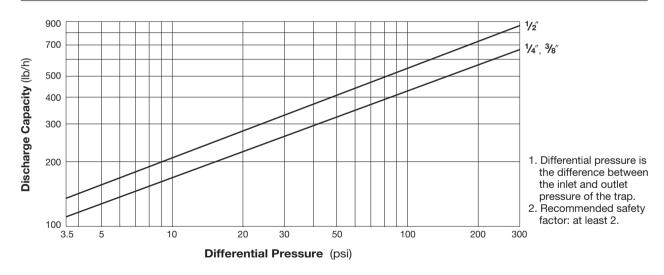


P21S ver.C S	crewed*
---------------------	---------

1 210	(In)						
Size	L	L ₁	Н	H ₁	W ₁	W ₂	Weight (lb)
1/ ₄ 3/ ₈	2	(211/16)	3 (3 ³ / ₄)	1 ⁷ / ₁₆ (2 ³ / ₁₆)	4.3/	¹⁵ ⁄16	0.8 (0.9)
1/2	211/16	(2 ¹⁵ / ₁₆)	3 ½ (4)	1 ½ (2 ½)	13/8	1 3⁄16	1.0 (1.1)

* NPT, other standards available () with optional BD1

Discharge Capacity





DO NOT DISASSEMBLE OR REMOVE THIS PRODUCT WHILE IT IS UNDER PRESSURE.

Allow internal pressure of this product to equal atmospheric pressure and its surface to cool to room temperature before disassembling or removing. Failure to do so could cause burns or other injury. READ INSTRUCTION MANUAL CAREFULLY.

TLY: CORPORATION

13901 South Lakes Drive, Charlotte, NC 28273-6790 Tel: 704-597-9070 Fax: 704-583-1610 E-mail: tlv@tlvengineering.com https://www.tlv.com For Technical Service 1-800 "TLV TRAP"



Manufacturer

TLV CO., LTD.

Kakogawa, Japan
is approved by LRQA Ltd. to ISO 9001/14001

