TLV. RAPID INITIAL AIR VENT MODEL VS1A

RAPID INITIAL AIR VENT FOR HIGH TEMPERATURE LIQUIDS

Benefits

Stainless steel air vent installs vertically in liquid systems. Vents large volumes of initial air from liquids above 0.8 S.G.*

- 1. Precision-ground float, three-point seating and valve seat with rubber contact ensure superior sealing.
- 2. Up to 1740 psig hydraulic shock rating ensures excellent durability of the float.
- 3. Unique rotational seating design prevents concentrated wear.
- 4. Dual air vent and vacuum breaker capability lowers installation costs.
- 5. Optional high temperature stainless steel valve seat available.**

* Consult TLV for specific gravities lower than 0.8 ** Sealing effectiveness may be slightly lowered.



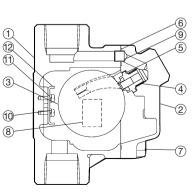
Specifications

Model		VS1A
Connection		Screwed
Size (in)		1⁄2, 3⁄4, 1
Orifice No.		21
Maximum Operating Pressure (psig)	PMO	300
Minimum Operating Pressure (psig)		1.5
Maximum Operating Temperature (°F)	TMO	302 (428 with optional metal seat**)
Maximum Allowable Pressure (psig)	PMA	300
Maximum Allowable Temperature (°F)	TMA	428
Applicable Fluids*		Water, Other Liquids

* Do not use for toxic, flammable, or otherwise hazardous fluids ** Maximum valve leak rate: 1 lb/h

To avoid abnormal operation, accidents or serious injury, DO NOT use this product outside of the specification range. Local regulations may restrict the use of this product to below the conditions quoted.

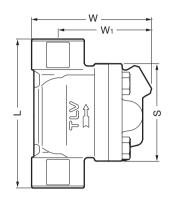
No.	Description	Material	ASTM/AISI*	JIS
1	Body	Cast Stainless Steel	A351 Gr.CF8	—
2	Cover	Cast Stainless Steel	A351 Gr.CF8	—
3	Float	Stainless Steel	AISI316L	SUS316L
4	Valve Seat	Fluorine Rubber/Stainless Steel	D2000HK/AISI303	FPM/SUS303
5	Valve Seat Gasket	Fluorine Resin	PTFE	PTFE
6	Cover Gasket	Fluorine Resin	PTFE	PTFE
\overline{O}	Cover Bolt	Stainless Steel	AISI304	SUS304
8	Nameplate	Stainless Steel	AISI304	SUS304
9	Connector	Stainless Steel	AISI304	SUS304
10	Screw	Stainless Steel	AISI304	SUS304
1	Spring Washer	Stainless Steel	AISI304	SUS304
12	Guide Plate	Stainless Steel	AISI304	SUS304



TLV.

Dimensions

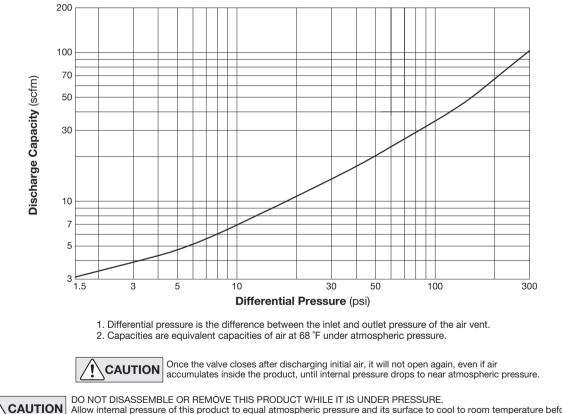
• VS1A Screwed



,	VS1A Screwed* (in)									
	Size	L	W	W1	S	Weight (lb)				
	1/2	45/16	4 ¹ / ₁₆	3 ³ ⁄16	3¾	3.5				
	3⁄4	4 3⁄4				3.7				
	1	5 ½				4.0				

* NPT, other standards available

Discharge Capacity



Allow internal pressure of this product to equal atmospheric pressure and its surface to cool to room temperature before disassembling or removing. Failure to do so could cause burns or other injury. READ INSTRUCTION MANUAL CAREFULLY.

Member of

FC/

TLV. CORPORATION

13901 South Lakes Drive, Charlotte, NC 28273-6790 Tel: 704-597-9070 Fax: 704-583-1610 E-mail: tlv@tlvengineering.com https://www.tlv.com For Technical Service 1-800 "TLV TRAP"



ISO 9001 ISO 14001

SDS A3604-24 Rev. 8/2023 Products for intended use only. Specifications subject to change without notice.

Copyright © TLV