

FREE FLOAT® STEAM TRAP

MODEL J3X

FREE FLOAT STEAM TRAP WITH THERMOSTATIC AIR VENTING

Features

A reliable and durable ductile cast iron or cast iron steam trap with tight shut-off for use on small-size process equipment.

- Self-modulating free float provides continuous, smooth, low velocity condensate discharge as process loads vary.
- 2. Only one moving part, the free float, prevents concentrated wear and provides long maintenancefree service life.
- 3. Thermostatic capsule (X-element) with "fail open" feature vents air automatically until close-to-steam temperature.
- 4. Built-in screen with large surface area ensures extended trouble-free operation.
- 5. Easy, inline access to internal parts simplifies cleaning and reduces maintenance costs.



Specifications

Model	J3X	JF3X		
Connection	Screwed	Flanged		
Size (mm)	15, 2	0, 25		
Orifice No.	2, 5, 8, 10, 21	2, 5, 8, 10, 16		
Maximum Operating Pressure (MPaG) PMO	0.2, 0.5, 0.8, 1.0, 2.1	0.2, 0.5, 0.8, 1.0, 1.6		
Maximum Differential Pressure (MPa) ΔPMX	0.2, 0.5, 0.8, 1.0, 2.1	0.2, 0.5, 0.8, 1.0, 1.6		
Minimum Operating Pressure (MPaG)	0.01			
Maximum Operating Temperature (°C) TMO	220			
Subcooling of X-element fill (°C)	up to 6 (option: up to 11) C6 (option: C11*)			
Type of X-element				

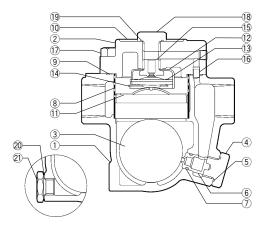
* Trap discharge capacity will decrease slightly. Contact TLV for information. PRESSURE SHELL DESIGN CONDITIONS (**NOT** OPERATING CONDITIONS): Maximum Allowable Pressure (MPaG) PMA: 2.1 (J3X), 1.6 (JF3X) Maximum Allowable Temperature (°C) TMA: 220

1 MPa = 10.197 kg/cm²

CAUTION

To avoid abnormal operation, accidents or serious injury, DO NOT use this product outside of the specification range. Local regulations may restrict the use of this product to below the conditions quoted.

No.	. Description		Material	JIS	ASTM/AISI*	
1	Body	J3X	Ductile Cast Iron	FCD450	A536	
		JF3X	Cast Iron	FCV400	A842 Gr.400	
2	Cover		Ductile Cast Iron	FCD450 SUS316L	A536	
3)F			Stainless Steel		AISI316L	
4	Orifice Holder Plug		Carbon Steel	Steel S25C		
5 ^{MR}	Orifice Plug Gasket		Fluorine Resin	PTFE	PTFE	
6)R	Orifice		_	_	_	
7 ^{MR}	Orifice O-Ring		Ethylene Propylene Rubber	EPR	D2000CA	
8)R	Screen inside/outside		Stainless Steel	SUS430/304	AISI430/304	
9 ^{MR}	Cover Gasket		Fluorine Resin	PTFE	PTFE	
10	Nameplate		Stainless Steel	SUS304	AISI304	
11)R	Float Cover X-element Guide X-element Spring Clip Air Vent Valve Seat		Stainless Steel	SUS304	AISI304 AISI304	
12)R			Stainless Steel	SUS304		
(13)R			Stainless Steel	_		
14)R			Stainless Steel	SUS304	AISI304	
15)R			Stainless Steel	SUS420F	AISI420F	
16)	Connector		Stainless Steel	SUS416	AISI416	
17)	Cover Bolt		Carbon Steel	S45C	AISI1045	
18)	Plug Plug Gasket		Carbon Steel	S25C	AISI1025	
19 ^{MR}			Fluorine Resin	PTFE	PTFE	
20	Drain Plug G	asket**	Soft Iron	SUYP	AISI1010	
(21)			Carbon Steel	S25C	AISI1025	



Optional lock release valve LR3 available for special applications.

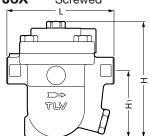
Copyright © TLV

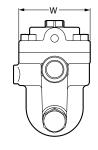
* Equivalent ** Option Replacement kits available: (M) maintenance parts, (R) repair parts, (F) float

Consulting · Engineering · Services

Dimensions



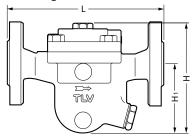




J3X Screwed*					
Size	L	Н	H ₁	W	Weight (kg)
15	120	130	75	80	2.7
20			72.5		2.8
	1		7.5		0.0

^{*} Rc(PT), other standards avalilable

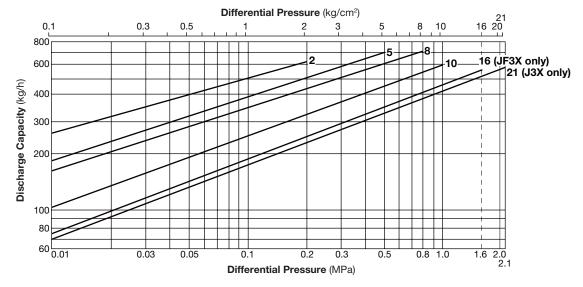




JF3X Flanged (r							(mm)	
	Size	L ASME Class				Н	H₁	Weight* (kg)
		125FF	(150RF)	250RF	(300RF)			(kg)
	(15)	_	175	_	175	130	80	3.8
	(20)	_	195	_	195	135	90	5.1
	25	203	215	215	219	140	95	6.0

() No ASME standard exists for cast iron; machined to fit steel flanges Class 125 FF can connect to 150 RF, 250 RF can connect to 300 RF Other standards available, but length and weight may vary * Weight is for Class 250 RF/300 RF

Discharge Capacity



- 1. Line numbers within the graph refer to orifice numbers.
- 2. Differential pressure is the difference between the inlet and outlet pressure of the trap.
- 3. Capacities are based on continuous discharge of condensate 6 °C below saturated steam temperature.
- 4. Recommended safety factor: at least 1.5.



DO NOT use this product under conditions that exceed maximum differential pressure, as condensate backup will occur!

Manufacturer

Kakogawa, Japan proved by LRQA Ltd. to ISO 9001/14001

