

FREE FLOAT® STEAM TRA

MODEL SJ5FB

DUCTILE CAST IRON

FREE FLOAT STEAM TRAP WITH THREE-POINT SEATING AND THERMOSTATIC AIR VENTING

Features

Reliable and durable steam trap with tight shut-off for use on small to medium process equipment. Models for horizontal or vertical piping installation.

- 1. Self-modulating free float provides continuous, smooth, low velocity condensate discharge as process loads vary.
- 2. Precision-ground float, constant water seal and three-point seating design ensure a steam-tight seal, even under no-load conditions.
- Thermostatic bimetal air vent valve vents air automatically for rapid
- 4. Built-in screen with large surface area ensures extended trouble-free operation.
- Easy, inline access to internal parts simplifies cleaning and reduces maintenance costs.

Pressure Equipment Directive (PED)

Classification according to PED 2014/68/EU, fluid group 2

Size	Category	CE Marking
DN 20, DN 25	_*	Art. 4, Sec. 3 (sound engineering practice), CE marking not allowed

^{*} Manufactured in accordance with sound engineering practice



Specifications

Model	SJ5FNB	SJ5FVB	
Installation	Horizontal	Vertical	
Connection	Flanged		
Size	DN 20, 25		
Orifice No.	2, 5, 9,		
Maximum Operating Pressure (barg) PMO	2, 5, 9, 14, 22		
Maximum Differential Pressure (bar) ΔPMX	X 2, 5, 9, 14, 22		
Maximum Operating Temperature (°C) TMO	220		

1.1121 AISI1010

PRESSURE SHELL DESIGN CONDITIONS (NOT OPERATING CONDITIONS): Maximum Allowable Pressure (barg) PMA: 22 Maximum Allowable Temperature (°C) TMA: 220 Minimum Allowable Temperature (°C): 0

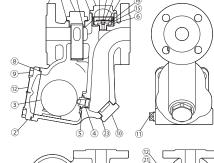
1 bar = 0.1 MPa

To avoid abnormal operation,

accidents or serious injury, DO NOT use this product outside of

No.	Description	Material	DIN*	ASTM/AISI*
1	Body	Ductile Cast Iron GGG40.3/ EN 5.3103(EN-GJS-400-18-LT)	0.7043	A395 Gr.60- 40-18
2	Cover	Ductile Cast Iron GGG40.3/ EN 5.3103(EN-GJS-400-18-LT)	0.7043	A395 Gr.60- 40-18
3	Float	Stainless Steel SUS316L	1.4404	AISI316L
4	Orifice	_	_	_
(5)	Orifice Gasket	Fluorine Resin PTFE	PTFE	PTFE
6	Screen	Stainless Steel SUS304	1.4301	AISI304
7	Screen Holder	Cast Stainless Steel A351 Gr.CF8	1.4312	_
8	Cover Gasket	Fluorine Resin PTFE	PTFE	PTFE
9	Cover Bolt	Carbon Steel S45C	1.0503	AISI1045
10	Orifice Plug (SJ5FNB)	Cast Stainless Steel A351 Gr.CF8	1.4312	_
11)	Plug	Carbon Steel SS400	1.0037	A6
12	Nameplate	Stainless Steel SUS304	1.4301	AISI304
13	Screen Holder Gasket	Soft Iron SUYP	1.1121	AISI1010
14)	Main Screen	Stainless Steel SUS430	1.4016	AISI430
(15)	Guide	Stainless Steel SUS304	1.4301	AISI304
16)	Air Vent Valve Seat	_	_	_
17)	Bimetal	_	_	_
18)	Snap Ring	Stainless Steel SUS304	1.4301	AISI304
19	Air Vent Valve	_	_	_
20	Snap Ring	Stainless Steel SUS304	1.4301	AISI304
21)	Element Cover	Cast Stainless Steel A351 Gr.CF8	1.4312	_
22	Element Cover Gasket	Fluorine Resin PTFE	PTFE	PTFE

CAUTION



the specification range. Local regulations may restrict the use of this product to below the conditions quoted.

Copyright © TLV

* Equivalent materials Contact TLV for available replacement parts.

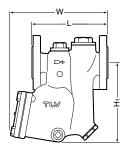
Orifice Plug Gasket (SJ5FNB) Soft Iron SUYP

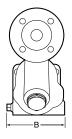


Consulting · Engineering · Services

Dimensions

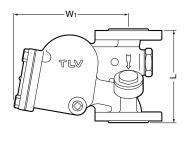
SJ5FNB Flanged

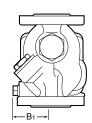




SJ5FNB Flanged (mm				(mm)	
DN	L DIN 2501 PN25/40	H ₁	W	В	Weight (kg)
20	150	170	200	115	8.0
25	160		205		8.4

SJ5FVB Flanged

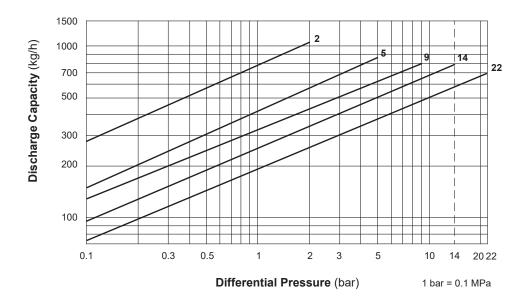




SJ5FVB Flanged (mm					
DN	L DIN 2501 PN25/40	W ₁ *	B₁*	Weight (kg)	
20	150	175	70	7.3	
25	160	175		7.8	

^{*} Approx.

Discharge Capacity



- Line numbers within the graph are orifice numbers.
 Differential pressure is the difference between the inlet and outlet pressure of the trap.
 Capacities are based on continuous discharge of condensate 6 °C below saturated steam temperature.
 Recommended safety factor: at least 1.5.



DO NOT use this product under conditions that exceed maximum differential pressure, as condensate backup will occur! $\frac{1}{2} \left(\frac{1}{2} \right) = \frac{1}{2} \left(\frac{1}{2} \right) \left(\frac$

Manufacturer Kakogawa, Japan ISO 9001 ISO 14001 LRQA CERTIFIED