

SIGHT GLASS

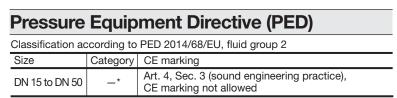
MODEL T8N/T10N CAST IRON

COMPACT SIGHT GLASS WITH FLOW INDICATING BALL

Features

Lightweight sight glass for installation at the outlet side of steam traps to monitor trap performance and to check for steam leakage. Also recommended for checking the line flow of air and water. Suitable for small-to-large flow rates.

- 1. Clear sighting through self-polishing, heat-resistant glass.
- 2. Ball movement indicates the flow status.
- 3. Model T(F)10N is designed for large flow rates due to through-hole in the partition between inlet and outlet.
- 4. Compact design saves space.
- 5. Inline repairable.



^{*} Manufactured in accordance with sound engineering practice



Specifications

Model		T8N/T10N	TF8N/TF10N	
Connection		Screwed	Flanged	
Size (DN)		1/2", 3/4", 1", 11/2", 2"	DN 15, 20, 25, 40, 50	
Maximum Operating Pressure (barg)	PMO	13		
Maximum Operating Temperature (°C)	TMO	200*		
Applicable Fluids**		Steam, Water, Air		

^{*} Contact TLV for optional models T8NL/TF8NL/T10NL/TF10NL up to 150 °C.

1 bar = 0.1 MPa

PRESSURE SHELL DESIGN CONDITIONS (NOT OPERATING CONDITIONS): Maximum Allowable Pressure (barg) PMA: 13

Maximum Allowable Temperature (°C) TMA: 200



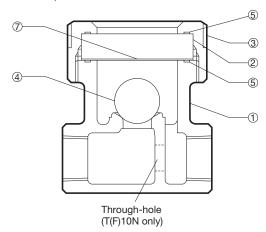
To avoid abnormal operation, accidents or serious injury, DO NOT use this product outside of the specification range. Local regulations may restrict the use of this product to below the conditions quoted.

No.	Description	Material	DIN*	ASTM/AISI*
1	Body	Cast Iron FC250	0.6025	A126 CI.B
② ^R	Sight Glass	Heat-resistant Tempered Glass	_	
3	Glass Holder	Cast Iron FC250	0.6025	A126 CI.B
4)R	Ball	Fluorine Resin PTFE	PTFE	PTFE
(5)R	Gasket	Fluorine Resin PTFE	PTFE	PTFE
6	Nameplate**	Stainless Steel SUS304	1.4301	AISI304
(7)R	Guard Plate	Mica	_	_

^{*} Equivalent Materials ** Shown overleaf Replacement kits available: (R) repair parts



The heat-resistant tempered glass must be replaced every year.



^{**} Do not use for toxic, flammable or otherwise hazardous fluids.

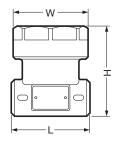


Consulting · Engineering · Services

Dimensions

● T8N/T10N

Screwed



T8N/T10N Screwed*

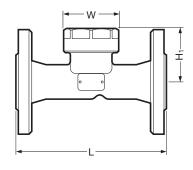
(mm)

Size	L	Н	φW	Through-hole dia.**	Weight (kg)	
15	68	79		10	0.9	
20	75	87		15	1.0	
25	79	94	65	18	1.2	
40	120	113		25	2.1	
50	126	127		30	2.7	

^{*} BSP DIN 2999, other standards available ** T10N only

TF8N/TF10N

Flanged



TF8N/TF10N Flanged

(mm)

DN	L DIN 2501 PN16	Н	φW	Through- hole Diameter*	Weight (kg)
15	175	71	65	10	2.9
20	180	75		15	3.5
25		79		18	4.8
40	000	89		25	6.7
50	200	96		30	8.0

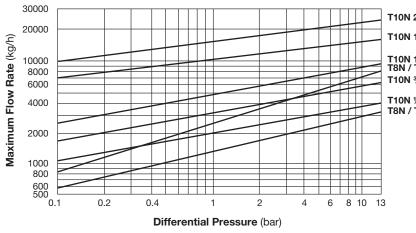
Face to face dimensions not according to DIN standard. Other standards available, but length and weight may vary



Install a check valve on the outlet side if there is the danger of downstream water hammer!

* TF10N only

Capacities



T10N 2" / TF10N DN 50

T10N 11/2" / TF10N DN 40

T10N 1" / TF10N DN 25 T8N / TF8N (water at room temperature) T10N 3/4" / TF10N DN 20

T10N ½"/TF10N DN 15 T8N / TF8N

- 1. Capacities are based on continuous discharge of condensate 6 $^{\circ}\text{C}$ below saturated steam temperature (or continuous discharge of water at room temperature if so stated).
- 2. Differential pressure is the difference between the inlet and outlet pressure of the sight glass.

Manufacturer

Kakogawa, Japan is approved by LRQA Ltd. to ISO 9001/14001

ISO 9001 ISO 14001